

SIMply VISIONary



Mamba

Flexible Sensor Endoscopes

for ENDOCAM Logic 4K Camera Platform

Mamba Flexible Sensor Cystoscope

Ultimate flexibility meets sensor technology

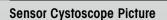
The **MAMBA vision** is the 3rd member of Richard Wolf's flexible sensor endoscope family featuring bidirectional 210° deflection, a lightweight, ergonomic handle and axial cable to give the operator precise control and navigation.

The thin and flexible outer sheath coupled with an 11.5 Fr. beveled distal tip facilitates ease of insertion and improves patient comfort while providing a brilliant, high quality image with the latest in sensor technology.

The 7.5 Fr. large working channel allows for optimal irrigation for both diagnostic and therapeutic procedures.





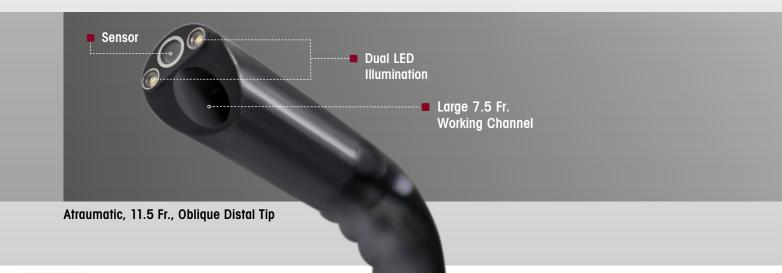


210° Deflection upward/downward





Axial cable



BOA Flexible Single Channel Sensor Ureterorenoscope

The multi-talented instrument for all-around application

Ureterorenoscopy

The **BOA vision** boasts the latest sensor technology for a crisp, clear image. The slim design of 6.6 Fr. on the distal tip, paired with improved shaft stiffness make this single channel flexible URS ideal for difficult and small anatomy.

Engineered with a 3.6 Fr. working and irrigation channel and bidirectional 270° deflection, the **BOA vision** can be inserted through an access sheath as small as 9.5 Fr..



Sensor URS Picture



Boa vision ...


... fits through a 9.5 Fr. Access Sheath



Bog

Flexible Single Channel Sensor Ureterorenoscope

- Fits through 9.5 Fr. access sheaths
- 270° deflection upward/downward
- 3.6 Fr. working channel
- Atraumatic, 6.6 Fr., beveled distal tip for easy insertion
- 8.7 Fr. sheath ø
- Integrated LED illumination and distal image sensor
- Two programmable camera buttons capable of controlling up to four functions
- Special Imaging Mode (SIM) compatible
- Ergonomic handle
- Axial cable



Atraumatic, 6.6 Fr., Oblique Distal Tip



270° Deflection upward/downward

Flexible Dual Channel Sensor Ureterorenoscope

The specialist for stone therapy


As the first and only flexible dual channel sensor URS on the market, the **COBRA vision** provides exacting performance.

Two working channels allow for laser lithotripsy and extraction of concretions without having to interrupt the procedure to change auxiliary instruments.

The dual channel **COBRA vision** features a special laser shifter for fixation and precise positioning of the laser fiber making it perfect for stone therapy.

Ureterorenoscopy







Sensor URS Picture


Two independent channels for the simultaneous use of tipless baskets and laser fibers





Flexible Dual Channel Sensor Ureterorenoscope

- 270° deflection upward/downward
- Two independent irrigation and laser channels (3.6 Fr. and 2.4 Fr.) for the simultaneous use of tipless baskets and laser fibers
- Atraumatic, 5.2 Fr., beveled distal tip for easy insertion
- 9.9 Fr. sheath ø
- Integrated LED illumination and distal image sensor
- Two programmable camera buttons capable of controlling up to four functions
- Special Imaging Mode (SIM) compatible
- Ergonomic handle
- Axial cable



Atraumatic, 5.2 Fr., Oblique Distal Tip

ENDOCAM Logic 4K SIMply LOGICal

Your view into the future of endoscopic camera systems

4K Platform

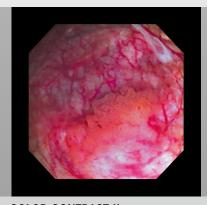
The ENDOCAM Logic Camera Platform is a pioneer and trendsetter for groundbreaking new technologies. The **ENDOCAM Logic 4K** continues this tradition with a large number of impressive characteristics.

SIM – Special Imaging Modes: The difference is in the detail

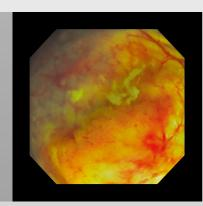
Alongside visualization of natural colors 6 digital modes are available as options. Depending on the situation, the Special Imaging Modes can improve tissue differentiation. The stored SIM can be switched on and off at the touch of a button using the camera head button.



COLOR CONTRAST I Differentiated color display and contrast enhancement in images with a high proportion of red.



COLOR CONTRAST II Differentiated color display, and contrast enhancement in pale images.



COLOR CONTRAST III Strongly differentiated color display, and contrast enhancement in pale images.



STANDARD Natural color display.

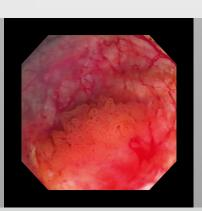




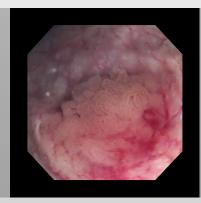
ENDOCAM Logic 4K

- Brilliant 4K UHD resolution of 3840 x 2160 pixels for live display
- Integrated Special Imaging Modes (SIM): Digital algorithms for easier tissue differentiation
- Compatible with all application parts and camera heads of ENDOCAM Logic HD
- Storage of high-resolution images and videos on USB storage devices
- User-friendly
 Clinically developed presets for different disciplines
- Integratable in core nova, the Operating Room integration system from Richard Wolf





CONTRAST I Intensified color display, and contrast enhancement in pale images.



CONTRAST II Subdued color display for strongly saturated image scenes. The color intensity is reduced.



HDR (High Dynamic Range) Reduction of overexposures. Lightening of shadows.

Flexible Sensor Endoscopes for Urology

Technical Data

		MAMBA vision Flexible Sensor Cystoscope	BOA vision Flexible Single Channel Sensor Ureterorenoscope	COBRA vision Flexible Dual Channel Sensor Ureterorenoscope	
Number of working channels		1	1	2	
Sheath ø		16.2 Fr.	8.7 Fr.	9.9 Fr.	
Distal tip ø		11.5 Fr. atraumatic plastic tip	6.6 Fr. atraumatic stainless steel tip	5.2 Fr. atraumatic stainless steel tip	
Working/irrigation a	channel ø	7.5 Fr.	3.6 Fr.	3.6 Fr.	
Laser channel ø		-	-	2.4 Fr.	
Deflection		210° upward, 210° downward	270° upward, 270° downward	270° upward, 270° downward	
Working length		400 mm	680 mm	680 mm	
Viewing angle		110°	90°	90°	
Lighting		two distally integrated LEDs	LED integrated to handle	LED integrated to handle	
Handle		Ergonomically contoured handle with axial camera cable	Ergonomically contoured handle with axial camera cable	Ergonomically contoured handle with brake for locking the instrument tip and axial camera cable	
Position of the working and irrigation channel in the image		at 3 o'clock at 9 o'clock		at 6 oʻclock	
Position of the laser and irrigation channel in the image		-	_	at 9 o`clock	
Endoimage		Octagon, 3 step detail enhance- ment and 6-fold digital zoom, automatic white balance, light control and focus	Square, 6-fold digital zoom, automatic white balance, light control and focus	Square, 6-fold digital zoom, automatic white balance, light control and focus	
Compatible camera controller		ENDOCAM Logic 4K ENDOCAM Logic HD	5		
Included accessories		Leak tester (163.903), pressure equalization valve (163.904), disposable cleaning brush (pack of 100) for working channel (7990004), Luer sealing cap (15023205), irrigation set V (163910)	Leak tester (163.903), pressure equalization valve (163.904), disposable cleaning brush (pack of 10) for working channel (7990001), irrigation set V (163910)	Leak tester (163.903), pressure equalization valve (163.904), disposable cleaning brush (pack of 10) for working chan- nel (7990001), disposable cleaning brush (pack of 10) for laser channel (7990003), clamping element (pack of 20), orange (15394144), adapter (163914), 2 x irrigation set V (163910)	
Endocesno	down	73150011	73550711	73560711	
Endoscope: Control lever		(incl. Endoscope 7315001)	(incl. Endoscope 7355071)	(incl. Endoscope 7356071)	
down – deflection	up	73150061	73550761	73560761	
		(incl. Endoscope 7315006)	(incl. Endoscope 7355076)	(incl. Endoscope 7356076)	

ENDOCAM Logic 4K Controller and Accessories

Ordering Information



spirit of excellence

4K Camera Controller

4K Camera Head

ENDOCAM Logic 4K Camera Head

autoclavable, 3 Chip,	
cable length 3.0 m	85525942

4K Monitors

LCD Monitor 4K

31"	 LMD-X310MD
55"	 LMD-X550NB

HD Camera Heads

Pendual HD Camera Head

1 Chip,	
cable length 3.0 m	

3 Chip HD Camera Head

autoclavable, 3 Chi	p,	
cable length 3.0 m		85525922
cable length 5.0 m		85525923

1 Chip HD Camera Head

autoclavable, 1 Chip,	
cable length 3.0 m	85525902

Objective Lenses

RIWO Lens, C-mount			
autoclavable, 14 mm	÷		
autoclavable, 24 mm	ŀ		

RIWO Zoom Lens, C-mount

autoclavable,	13 - 2	29 mm	 85261504



Disposables by Richard Wolf

Richard Wolf, your single source in endourology, also offers a wide range of disposables – please ask us for more information.







Richard Wolf GmbH Pforzheimer Straße 32 75438 Knittlingen, Germany Tel.: +49 7043 35-0 Fax: +49 7043 35-4300 info@richard-wolf.com

Co-CEOs: Jürgen Pfab Jürgen Steinbeck Trade Register: Mannheim HRB 510031 VAT no.: DE144521586 Tax no.: 48020/00171

